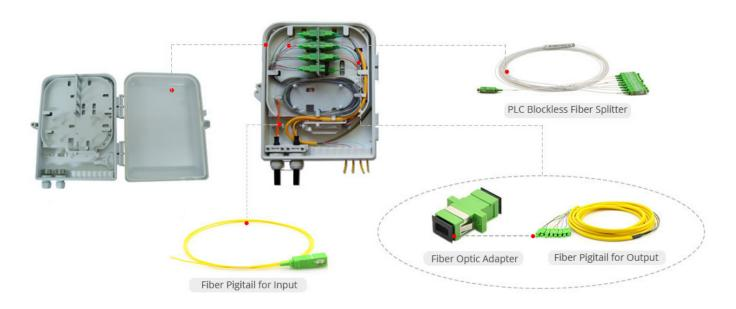
DATASHEET

Fiber Distribution Box

For FTTH, PON, OBD Cabling system









Description

Fiber Distribution box (FDB), known as optical Distribution box (ODB) as well, is a compact fiber management product of small size. It is widely adopted in FTTx cabling for both fiber cabling, provides the connection between fiber optic cables and passive optical splitters.

Fiber Distribution box contains the shell, the internals (supporting frame, set fiber disc, fixing device) and optical fiber joint protective element. Prominent advantages of fiber termination box lie in efficient cable-fixing, welding and its protective role in machinery of the optical fiber.

A insulation is always demanded between cable metal components and cable Distribution box shell in a fiber termination box, which provides space for cable terminal and remained fiber storage. In addition, fiber Distribution box also facilitate the installation of different occasions since it is easy to access, which turns out to be time and cost saving.

Fiber Distribution Box Application

FDB series are applicable in FTTH project and suitable for outdoor application. They can distribute cables with a splitter. They have the subsequent functions of mechanical splice, fusion splice, distributions, etc.

Working Environmental conditions:


- 1. Working temperature: -40°C+60°C;
- 2. Relative humidity: \leq 93%(at +40°C);
- 3. Atmospheric pressure: 62kpa~101kpa (Approximate elevation 0 ~ 5000m) ;
- 4. Insert Loss: ≤0.35dB;
- 5. Return Loss: ≥50 dB;
- 6. Plug durability: >1000 times;
- 7. Insulation resistance: $\geq 1000M\Omega/500v(DC)$;
- 8 Grounding resistance: >3000V (DC)/1min without breakdown, flashover

OMC's FDB Family

OMC mainly offer The wall mount fiber Distribution boxes are designed for either pre-connectorized cables, field installation of connectors, or field splicing of pigtails. They offer an ideal solution for building entrance terminals, tele-communication closets, main cross-connects, computer rooms and other controlled environments.

Index

| 2 cores FDB······3 |
|--|
| 4 cores FDB·······4 |
| 6 cores FDB······6 |
| 8 cores FDB······.8 |
| 12 cores FDB······ |
| 16 cores FDB······ |
| 24 cores FDB···································· |
| 36 cores FDB···································· |



Water-proof design with IP-55 Protection level

Integrated with splice cassette and cable management rods.

Manage fibers in a reasonable fiber radius condition.

Easy to maintain and extend the capacity

Fiber bend radius control more than 40mm.

Suitable for the fusion splice or mechanical splice.

1x2 Splitter can be installed as an option.

Efficient cable management.

Entrance cable OD:7-10mm

Distribution cable of 2 ports for 2-4mm drop cable.

Wall Mount Install

Standard Accessories

Installation nuts, Splice sleeves, Plastic key

Configuration

| Material | Size | Max Capacity | | Numbers of Adapter | Weight | Color |
|----------|-------------------------|-----------------|---------------------------------|------------------------|--------|------------|
| PC+ABS | L*W*H(mm) 168*120*32 | Splice 4 Fibers | PLC Splitter 1pcs of 1x2(SC) | 2 pcs SC/UPC or SC/APC | 0.2kgs | Light Grey |

Fiber Distribution Box: FDB-102A-2

Water-proof design with IP-55 Protection level

Integrated with splice cassette and cable management rods.

Manage fibers in a reasonable fiber radius condition.

Easy to maintain and extend the capacity

Fiber bend radius control more than 40mm.

Suitable for the fusion splice or mechanical splice.

1x2 Splitter can be installed as an option.

Efficient cable management.

Entrance cable OD:7-10mm

Distribution cable of 2 ports for 2-4mm drop cable.

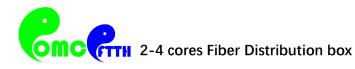
Wall Mount Install

Standard Accessories

Installation nuts, Splice sleeves, Plastic key







Water-proof design with IP-55 Protection level

Integrated with splice cassette and cable management rods.

Manage fibers in a reasonable fiber radius condition.

Easy to maintain and extend the capacity

Fiber bend radius control more than 40mm.

Suitable for the fusion splice or mechanical splice.

1x2 Splitter can be installed as an option.

Efficient cable management.

Entrance cable OD:7-10mm

Distribution cable of 2 ports for 2-4mm drop cable.

Wall Mount Install



Installation nuts, Splice sleeves, Plastic key

Configuration

| Material | Size | Max Capacity | | Numbers of Adapter | Weight | Color |
|----------|-------------------------|-------------------|---------------------------------|------------------------|--------|------------|
| PC+ABS | L*W*H(mm) 208*153*52 | Splice 2/4 Fibers | PLC Splitter 1pcs of 1x2(SC) | 2 pcs SC/UPC or SC/APC | 0.4kgs | Light Grey |

Fiber Distribution Box: FDB-104A

Water-proof design with IP-55 Protection level

Integrated with splice cassette and cable management rods.

Manage fibers in a reasonable fiber radius condition.

Easy to maintain and extend the capacity

Fiber bend radius control more than 40mm.

Suitable for the fusion splice or mechanical splice.

1x4 Splitter can be installed as an option.

Efficient cable management.

Entrance cable OD:7-10mm

Distribution cable of 4 ports for 2-4mm drop cable.


Wall Mount Install

Standard Accessories

Installation nuts, Splice sleeves, Plastic key

| Material | Size | Max Capacity | | Numbers of Adapter | Weight | Color |
|----------|-------------------------|-------------------|---------------------------------|------------------------|--------|------------|
| PC+ABS | L*W*H(mm) 195*155*41 | Splice 4/8 Fibers | PLC Splitter 1pcs of 1x4(SC) | 4 pcs SC/UPC or SC/APC | 0.8kgs | Light Grey |





Water-proof design with IP-55 Protection level Integrated with splice cassette and cable management rods. Manage fibers in a reasonable fiber radius condition. Easy to maintain and extend the capacity Fiber bend radius control more than 40mm. Suitable for the fusion splice or mechanical splice. 1x4 Splitter can be installed as an option. Efficient cable management. Entrance cable OD:7-10mm Distribution cable of 4 ports for 2-4mm drop cable.



Standard Accessories

Wall Mount Install

Installation nuts, Splice sleeves, Plastic key

Configuration

| Material | Size | Max Capacity | | Numbers of Adapter | Weight | Color |
|----------|-------------------------|-------------------|---------------------------------|------------------------|--------|------------|
| PC+ABS | L*W*H(mm) 191*120*44 | Splice 4/8 Fibers | PLC Splitter 1pcs of 1x4(SC) | 4 pcs SC/UPC or SC/APC | 0.9kgs | Light Grey |

Fiber Distribution Box: FDB-104C-1

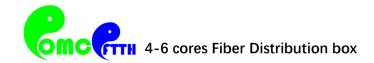
Water-proof design with IP-55 Protection level Integrated with splice cassette and cable management rods. Manage fibers in a reasonable fiber radius condition. Easy to maintain and extend the capacity Fiber bend radius control more than 40mm. Suitable for the fusion splice or mechanical splice. 1x2/1x4 Splitter can be installed as an option. Efficient cable management. Entrance cable OD:7-10mm Distribution cable of 4 ports for 2-4mm drop cable. Wall Mount Install



Standard Accessories

Installation nuts, Splice sleeves, Plastic key

| Material | Size | Max Capacity | | Numbers of Adapter | Weight | Color |
|----------|-------------------------|-------------------|---------------------------------|------------------------|--------|------------|
| PC+ABS | L*W*H(mm) 210*140*40 | Splice 4/8 Fibers | PLC Splitter 1pcs of 1x4(SC) | 4 pcs SC/UPC or SC/APC | 0.9kgs | Light Grey |



Water-proof design with IP-55 Protection level Integrated with splice cassette and cable management rods. Manage fibers in a reasonable fiber radius condition. Easy to maintain and extend the capacity Fiber bend radius control more than 40mm. Suitable for the fusion splice or mechanical splice. 1x2/1x4 Splitter can be installed as an option. Efficient cable management. Entrance cable OD:7-10mm Distribution cable of 4 ports for 2-4mm drop cable. Wall Mount Install



Standard Accessories

Installation nuts, Splice sleeves, Plastic key

Configuration

| Material | Size | Max Capacity | | Numbers of Adapter | Weight | Color |
|----------|-------------------------|-------------------|------------------------------|------------------------|--------|------------|
| PC+ABS | L*W*H(mm) 210*140*40 | Splice 4/8 Fibers | PLC Splitter 1pcs of 1x4(SC) | 4 pcs SC/UPC or SC/APC | 0.9kgs | Light Grey |

Fiber Distribution Box: FDB-106A-1

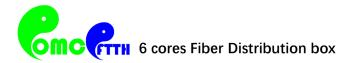
Water-proof design with IP-55 Protection level Integrated with splice cassette and cable management rods. Manage fibers in a reasonable fiber radius condition. Easy to maintain and extend the capacity Fiber bend radius control more than 40mm. Suitable for the fusion splice or mechanical splice. 1x2/1x4 Splitter can be installed as an option. Efficient cable management. Entrance cable OD:7-10mm Distribution cable of 6 ports for 2-4mm drop cable. Wall Mount Install



Standard Accessories

Installation nuts, Splice sleeves, Plastic key

| Material | Size | Max Capacity | | Numbers of Adapter | Weight | Color |
|----------|-------------------------|-------------------|---------------------------------|------------------------|--------|------------|
| PC+ABS | L*W*H(mm) 210*140*40 | Splice 4/8 Fibers | PLC Splitter 1pcs of 1x4(SC) | 4 pcs SC/UPC or SC/APC | 0.9kgs | Light Grey |



Water-proof design with IP-55 Protection level Integrated with splice cassette and cable management rods. Manage fibers in a reasonable fiber radius condition.

Easy to maintain and extend the capacity

Fiber bend radius control more than 40mm.

Suitable for the fusion splice or mechanical splice.

1x2/1x4 Splitter can be installed as an option.

Efficient cable management.

Entrance cable OD:7-10mm

Distribution cable of 6 ports for 2-4mm drop cable.

Wall Mount Install



Standard Accessories

Installation nuts, Splice sleeves, Plastic key

Configuration

| Material | Size | Max Capacity | | Numbers of Adapter | Weight | Color |
|----------|-------------------------|-------------------|---------------------------------|------------------------|--------|------------|
| PC+ABS | L*W*H(mm) 210*140*40 | Splice 4/8 Fibers | PLC Splitter 1pcs of 1x4(SC) | 4 pcs SC/UPC or SC/APC | 0.9kgs | Light Grey |

Fiber Distribution Box: FDB-106B

Water-proof design with IP-55 Protection level Integrated with splice cassette and cable management rods. Manage fibers in a reasonable fiber radius condition.

Easy to maintain and extend the capacity

Fiber bend radius control more than 40mm.

Suitable for the fusion splice or mechanical splice.

1x2/1x4 Splitter can be installed as an option.

Efficient cable management.

Entrance cable OD:6-12mm

Distribution cable of 6 ports for 2-4mm drop cable.

Wall Mount Install

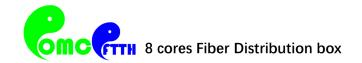


Installation nuts, Splice sleeves, Metal key









Water-proof design with IP-55 Protection level Integrated with splice cassette and cable management rods. Manage fibers in a reasonable fiber radius condition. Easy to maintain and extend the capacity Fiber bend radius control more than 40mm. Suitable for the fusion splice or mechanical splice. 1x4/1x8 Splitter Can be installed as an option. Efficient cable management. Entrance cable OD:7-10mm Distribution cable of 8 ports for 2-4mm drop cable. Wall Mount and Pole mount Install







Standard Accessories

Installation nuts, Splice sleeves, Plastic key

Configuration

| N | /laterial | Size | Max Capacity | | Numbers of Adapter | Weight | Color |
|---|-----------|-------------------------|--------------------|------------------------------|------------------------|--------|------------|
| Р | C+ABS | L*W*H(mm) 215*200*54 | Splice 8/16 Fibers | PLC Splitter 1pcs of 1x8(SC) | 8 pcs SC/UPC or SC/APC | 1.2kgs | Light Grey |

Fiber Distribution Box: FDB-108A-2

Water-proof design with IP-55 Protection level Integrated with splice cassette and cable management rods

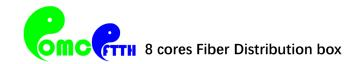
Manage fibers in a reasonable fiber radius condition. Easy to maintain and extend the capacity
Fiber bend radius control more than 40mm.
Suitable for the fusion splice or mechanical splice.
1x2/1x4/1x8 Splitter can be installed as an option.
Efficient cable management.
Entrance cable OD:7-10mm
Distribution cable of 8 ports for 2-4mm drop cable.
Wall Mount and Pole mount Install



Standard Accessories

Installation nuts, Splice sleeves, Metal key

| Material | Size | Max Capacity | | Numbers of Adapter | Weight | Color |
|----------|-------------------------|-------------------------|---------------------------------|------------------------|--------|------------|
| PC+ABS | L*W*H(mm) 227*181*55 | Splice 8/16 Fi- bers | PLC Splitter 1pcs of 1x8(SC) | 8 pcs SC/UPC or SC/APC | 1.2kgs | Light Grey |



Water-proof design with IP-55 Protection level Integrated with splice cassette and cable management rods. Manage fibers in a reasonable fiber radius condition. Easy to maintain and extend the capacity Fiber bend radius control more than 40mm. Suitable for the fusion splice or mechanical splice. 1x4/1x8 Splitter Can be installed as an option. Efficient cable management. Entrance cable OD:7-10mm Distribution cable of 8 ports for 2-4mm drop cable. Wall Mount and Pole mount Install



Standard Accessories

Installation nuts, Splice sleeves, Metal key

Configuration

| Material | Size | Max Capacity | | Numbers of Adapter | Weight | Color |
|----------|-------------------------|--------------------|---------------------------------|------------------------|--------|------------|
| PC+ABS | L*W*H(mm) 227*181*55 | Splice 8/16 Fibers | PLC Splitter 1pcs of 1x8(SC) | 8 pcs SC/UPC or SC/APC | 1.2kgs | Light Grey |

Fiber Distribution Box: FDB-108A-4


Water-proof design with IP-55 Protection level Integrated with splice cassette and cable management rods. Manage fibers in a reasonable fiber radius condition. Easy to maintain and extend the capacity Fiber bend radius control more than 40mm. Suitable for the fusion splice or mechanical splice. 1x2/1x4/1x8 Splitter can be installed as an option. Efficient cable management. Entrance cable OD:7-10mm Distribution cable of 8 ports for 2-4mm drop cable. Wall Mount and Pole mount Install



Standard Accessories

Installation nuts, Splice sleeves, Metal key

| Material | Size | Max Capacity | | Numbers of Adapter | Weight | Color |
|----------|-------------------------|--------------------|---------------------------------|------------------------|--------|------------|
| PC+ABS | L*W*H(mm) 225*220*55 | Splice 8/16 Fibers | PLC Splitter 1pcs of 1x8(SC) | 8 pcs SC/UPC or SC/APC | 1.2kgs | Light Grey |



Water-proof design with IP-55 Protection level Integrated with splice cassette and cable management rods. Manage fibers in a reasonable fiber radius condition. Easy to maintain and extend the capacity Fiber bend radius control more than 40mm. Suitable for the fusion splice or mechanical splice. 1x4/1x8 Splitter Can be installed as an option. Efficient cable management. Entrance cable OD:7-10mm Distribution cable of 8 ports for 2-4mm drop cable. Wall Mount and Pole mount Install



Standard Accessories


Installation nuts, Splice sleeves, Metal key

Configuration

| Material | Size | Max Capacity | | Numbers of Adapter | Weight | Color |
|----------|-------------------------|--------------------|---------------------------------|------------------------|--------|------------|
| PC+ABS | L*W*H(mm) 227*181*55 | Splice 8/16 Fibers | PLC Splitter 1pcs of 1x8(SC) | 8 pcs SC/UPC or SC/APC | 1.2kgs | Light Grey |

Fiber Distribution Box: FDB-108A-4

Water-proof design with IP-55 Protection level Integrated with splice cassette and cable management rods. Manage fibers in a reasonable fiber radius condition. Easy to maintain and extend the capacity Fiber bend radius control more than 40mm. Suitable for the fusion splice or mechanical splice. 1x2/1x4/1x8 Splitter can be installed as an option. Efficient cable management. Entrance cable OD:7-10mm Distribution cable of 8 ports for 2-4mm drop cable. Wall Mount and Pole mount Install



Standard Accessories

Installation nuts, Splice sleeves, Metal key

| Material | Size | Max Capacity | | Numbers of Adapter | Weight | Color |
|----------|-------------------------|--------------------|---------------------------------|------------------------|--------|------------|
| PC+ABS | L*W*H(mm) 225*220*55 | Splice 8/16 Fibers | PLC Splitter 1pcs of 1x8(SC) | 8 pcs SC/UPC or SC/APC | 1.2kgs | Light Grey |



Water-proof design with IP-55 Protection level Integrated with splice cassette and cable management rods. Manage fibers in a reasonable fiber radius condition. Easy to maintain and extend the capacity Fiber bend radius control more than 40mm. Suitable for the fusion splice or mechanical splice. 1x4/1x8 Splitter Can be installed as an option. Efficient cable management. Entrance cable OD:7-10mm Distribution cable of 8 ports for 2-4mm drop cable.



Standard Accessories

Installation nuts, Splice sleeves, Metal key

Wall Mount and Pole mount Install

Configuration

| Material | Size Max Capacity | | Numbers of Adapter | Weight | Color | |
|----------|-------------------------|--------------------|---------------------------------|------------------------|--------|-------|
| PC+ABS | L*W*H(mm) 225*220*55 | Splice 8/16 Fibers | PLC Splitter 1pcs of 1x8(SC) | 8 pcs SC/UPC or SC/APC | 1.2kgs | Black |

Fiber Distribution Box: FDB-108A-6

Water-proof design with IP-55 Protection level Integrated with splice cassette and cable management rods. Manage fibers in a reasonable fiber radius condition.

Easy to maintain and extend the capacity

Fiber bend radius control more than 40mm.

Suitable for the fusion splice or mechanical splice.

1x2/1x4/1x8 Splitter can be installed as an option.

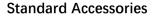
Efficient cable management.

Entrance cable OD:7-10mm

Distribution cable of 8 ports for 2-4mm drop ca-

ble.

Wall Mount and Pole mount Install



Installation nuts, Splice sleeves, Metal key

| Material | Size | Max Capacity | | Numbers of Adapter | Weight | Color |
|----------|-------------------------|--------------------|---------------------------------|------------------------|--------|-------|
| PC+ABS | L*W*H(mm) 225*220*55 | Splice 8/16 Fibers | PLC Splitter 1pcs of 1x8(SC) | 8 pcs SC/UPC or SC/APC | 1.2kgs | Black |





Water-proof design with IP-55 Protection level Integrated with splice cassette and cable management rods. Manage fibers in a reasonable fiber radius condition. Easy to maintain and extend the capacity Fiber bend radius control more than 40mm. Suitable for the fusion splice or mechanical splice. 1x2/1x4/1x8 Splitter Can be installed as an option. Efficient cable management. Entrance cable OD:7-10mm Distribution cable of 8 ports for 2-4mm drop cable. Wall Mount and Pole mount Install



Standard Accessories

Installation nuts, Splice sleeves, Metal key **Configuration**

| Material | Size | Max Capacity | | Numbers of Adapter | Weight | Color |
|----------|-------------------------|--------------------|---------------------------------|------------------------|--------|-------|
| PC+ABS | L*W*H(mm) 213*163*47 | Splice 8/16 Fibers | PLC Splitter 1pcs of 1x8(SC) | 8 pcs SC/UPC or SC/APC | 1.1kgs | Grey |

Fiber Distribution Box: FDB-108C

Water-proof design with IP-55 Protection level Integrated with splice cassette and cable management rods. Manage fibers in a reasonable fiber radius condition. Easy to maintain and extend the capacity Fiber bend radius control more than 40mm. Suitable for the fusion splice or mechanical splice. 1x2/1x4/1x8 Splitter can be installed as an option. Efficient cable management. Entrance cable OD:7-10mm Distribution cable of 8 ports for 2-4mm drop cable. Wall Mount and Pole mount Install





Standard Accessories

Installation nuts, Splice sleeves, Metal key **Configuration**

| Material | Size | Max Capacity | | Numbers of Adapter | Weight | Color |
|----------|-------------------------|--------------------|---------------------------------|------------------------|--------|-------------|
| PC+ABS | L*W*H(mm) 240*195*66 | Splice 8/16 Fibers | PLC Splitter 1pcs of 1x8(SC) | 8 pcs SC/UPC or SC/APC | 1.2kgs | Shiny White |



Water-proof design with IP-55 Protection level Integrated with splice cassette and cable management rods. Manage fibers in a reasonable fiber radius condition. Easy to maintain and extend the capacity Fiber bend radius control more than 40mm. Suitable for the fusion splice or mechanical splice. 1x2/1x4/1x8 Splitter Can be installed as an option. Efficient cable management. Entrance cable OD:7-10mm Distribution cable of 8 ports for 2-4mm drop cable. Wall Mount Install





Standard Accessories

Installation nuts, Splice sleeves

Configuration

| Material | Size | Max Ca | pacity | Numbers of Adapter | Weight | Color |
|----------|-------------------------|--------------------|---------------------------------|------------------------|--------|-------|
| PC+ABS | L*W*H(mm) 225*150*46 | Splice 8/16 Fibers | PLC Splitter 1pcs of 1x8(SC) | 8 pcs SC/UPC or SC/APC | 1.1kgs | Grey |

Fiber Distribution Box: FDB-108E

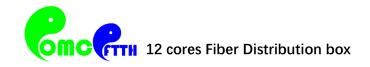
Water-proof design with IP-55 Protection level Integrated with splice cassette and cable management rods. Manage fibers in a reasonable fiber radius condition. Easy to maintain and extend the capacity Fiber bend radius control more than 40mm. Suitable for the fusion splice or mechanical splice. 1x2/1x4/1x8 Splitter can be installed as an option. Efficient cable management. Entrance cable OD:7-10mm Distribution cable of 8 ports for 2-4mm drop cable. Wall Mount Install



Standard Accessories

Installation nuts, Splice sleeves **Configuration**

| Material | Size | Max Capacity | | Numbers of Adapter | Weight | Color |
|----------|-------------------------|--------------------|---------------------------------|------------------------|--------|------------|
| PC+ABS | L*W*H(mm) 199*160*46 | Splice 8/16 Fibers | PLC Splitter 1pcs of 1x8(SC) | 8 pcs SC/UPC or SC/APC | 1kg | Light Grey |



Water-proof design with IP-55 Protection level

Integrated with splice cassette and cable management rods.

Manage fibers in a reasonable fiber radius condition.

Easy to maintain and extend the capacity

Fiber bend radius control more than 40mm.

Suitable for the fusion splice or mechanical splice.

1x2/1x4/1x8 Splitter Can be installed as an option.

Efficient cable management.

Entrance cable OD:7-10mm

Distribution cable of 12 ports for 2-4mm drop cable.

Wall Mount and Pole mount Install



Standard Accessories

Installation nuts, Splice sleeves, Metal key

Configuration

| Material | Size | Max Capacity | | Numbers of Adapter | Weight | Color |
|----------|-------------------------|---------------------|---------------------------------|-------------------------|--------|------------|
| PC+ABS | L*W*H(mm) 204*200*50 | Splice 12/24 Fibers | PLC Splitter 1pcs of 1x8(SC) | 12 pcs SC/UPC or SC/APC | 1.1kgs | Light Grey |

Fiber Distribution Box: FDB-12B-1

Water-proof design with IP-65 Protection level Integrated with splice cassette and cable management rods.

Manage fibers in a reasonable fiber radius condition.

Easy to maintain and extend the capacity

Fiber bend radius control more than 40mm.

Suitable for the fusion splice or mechanical splice.

1x2/1x4/1x8 Splitter can be installed as an option.

Efficient cable management.

Entrance cable OD:7-10mm

Distribution cable of 12 ports for 2-4mm drop cable.

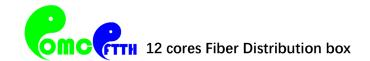
Wall Mount and Pole mount Install

Standard Accessories

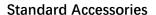
Installation nuts, Splice sleeves, Metal key







Water-proof design with IP-66 Protection level Integrated with splice cassette and cable management rods. Manage fibers in a reasonable fiber radius condition. Easy to maintain and extend the capacity Fiber bend radius control more than 40mm. Suitable for the fusion splice or mechanical splice. 1x2/1x4/1x8 Splitter Can be installed as an option. Efficient cable management. Entrance cable OD:7-10mm Distribution cable of 12 ports for 2-4mm drop cable. Wall Mount and Pole mount Install



Installation nuts, Splice sleeves, Metal key

Configuration

| Material | Size | Max Capacity | | Numbers of Adapter | Weight | Color |
|----------|-------------------------|---------------------|---------------------------------|-------------------------|--------|------------|
| PC+ABS | L*W*H(mm) 250*200*72 | Splice 12/24 Fibers | PLC Splitter 1pcs of 1x8(SC) | 12 pcs SC/UPC or SC/APC | 1.5kgs | Light Grey |

Fiber Distribution Box: FDB-12B-3

Water-proof design with IP-66 Protection level Integrated with splice cassette and cable management rods. Manage fibers in a reasonable fiber radius condition. Easy to maintain and extend the capacity Fiber bend radius control more than 40mm.

Suitable for the fusion splice or mechanical splice. $1\times2/1\times4/1\times8$ Splitter can be installed as an option.

Efficient cable management.

Entrance cable OD:7-10mm

Distribution cable of 12 ports for 2-4mm $\,$ drop cable.


Wall Mount and Pole mount Install

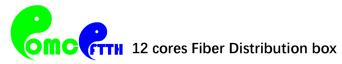
Standard Accessories

Installation nuts, Splice sleeves, Metal key

| Material | Size | Max Capacity | | Numbers of Adapter | Weight | Color |
|----------|-------------------------|---------------------|---------------------------------|-------------------------|--------|------------|
| PC+ABS | L*W*H(mm) 250*189*72 | Splice 12/24 Fibers | PLC Splitter 1pcs of 1x8(SC) | 12 pcs SC/UPC or SC/APC | 1.2kgs | Light Grey |







Water-proof design with IP-65 Protection level

Integrated with splice cassette and cable management rods.

Manage fibers in a reasonable fiber radius condition.

Easy to maintain and extend the capacity

Fiber bend radius control more than 40mm.

Suitable for the fusion splice or mechanical splice.

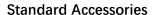
1x2/1x4/1x8 Splitter Can be installed as an option.

Efficient cable management.

Entrance cable OD:7-10mm

Distribution cable of 12 ports for 2-4mm drop cable.

Wall Mount and Pole mount Install



Installation nuts, Splice sleeves, Metal key

Configuration

| Material | Size | Max Capacity | | Numbers of Adapter | Weight | Color |
|----------|-------------------------|---------------------|---------------------------------|-------------------------|--------|------------|
| PC+ABS | L*W*H(mm) 245*205*65 | Splice 12/24 Fibers | PLC Splitter 1pcs of 1x8(SC) | 12 pcs SC/UPC or SC/APC | 1.5kgs | Light Grey |

Fiber Distribution Box: FDB-12D

Water-proof design with IP-65 Protection level Integrated with splice cassette and cable management rods. Manage fibers in a reasonable fiber radius condition.

Easy to maintain and extend the capacity

Fiber bend radius control more than 40mm.

Suitable for the fusion splice or mechanical splice.

1x2/1x4/1x8 Splitter can be installed as an option.

Efficient cable management.

Entrance cable OD:7-10mm

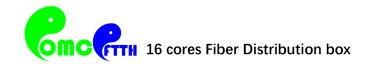
Distribution cable of 12 ports for 2-4mm drop cable.

Wall Mount and Pole mount Install

Standard Accessories

Installation nuts, Splice sleeves, Metal key





Water-proof design with IP-65 Protection level Integrated with splice cassette and cable management rods. Manage fibers in a reasonable fiber radius condition. Easy to maintain and extend the capacity Fiber bend radius control more than 40mm. Suitable for the fusion splice or mechanical splice. 1x2/1x4/1x8/1x16 Splitter Can be installed as an option. Efficient cable management. Entrance cable OD:7-13mm Distribution cable of 16 ports for 2-4mm drop cable. Wall Mount and Pole mount Install



Standard Accessories

Installation nuts, Splice sleeves, Metal key

Configuration

| Material | Size | Max Capacity | | Numbers of Adapter | Weight | Color |
|----------|-------------------------|---------------------|---------------------------------|-------------------------|--------|------------|
| PC+ABS | L*W*H(mm) 320*260*93 | Splice 16/32 Fibers | PLC Splitter 1pcs of 1x8(SC) | 16 pcs SC/UPC or SC/APC | 2.1kgs | Light Grey |

Fiber Distribution Box: FDB-16A-2

Water-proof design with IP-65 Protection level Integrated with splice cassette and cable management rods. Manage fibers in a reasonable fiber radius condition. Easy to maintain and extend the capacity Fiber bend radius control more than 40mm. Suitable for the fusion splice or mechanical splice. 1x2/1x4/1x8/1x16 Splitter can be installed as an option. Efficient cable management. Entrance cable OD:7-10mm Distribution cable of 16 ports for 2-4mm drop cable. Wall Mount and Pole mount Install



Installation nuts, Splice sleeves, Metal key

| Material | Size | Max Capacity | | Numbers of Adapter | Weight | Color |
|----------|-------------------------|---------------------|---------------------------------|-------------------------|--------|------------|
| PC+ABS | L*W*H(mm) 300*230*75 | Splice 16/32 Fibers | PLC Splitter 1pcs of 1x8(SC) | 16 pcs SC/UPC or SC/APC | 1.2kgs | Light Grey |





Water-proof design with IP-66 Protection level

Integrated with splice cassette and cable management rods.

Manage fibers in a reasonable fiber radius condition.

Easy to maintain and extend the capacity

Fiber bend radius control more than 40mm.

Suitable for the fusion splice or mechanical splice.

1x2/1x4/1x8/1x16 Splitter Can be installed as an option.

Efficient cable management.

Entrance cable OD:6-12mm

Distribution cable of 16 ports for 2-4mm drop cable.

Wall Mount and Pole mount Install



Configuration

| Material | Size | Max Capacity | | Numbers of Adapter | Weight | Color |
|----------|--------------------------|---------------------|--------------------------------|-------------------------|--------|-------|
| PC+ABS | L*W*H(mm) 303x236x109 | Splice 16/32 Fibers | 1*8/1*16 mini type splitter | 16 pcs SC/UPC or SC/APC | 1.5kgs | Black |

Standard Accessories: Installation nuts, Splice sleeves, Metal key, Wall mount accessories, 1 set

Optional Accessories: Pole mounted rings x 2pcs

Fiber Distribution Box: FDB-16C-2

Water-proof design with IP-66 Protection level

Integrated with splice cassette and cable management rods.

Manage fibers in a reasonable fiber radius condition.

Easy to maintain and extend the capacity

Fiber bend radius control more than 40mm.

Suitable for the fusion splice or mechanical splice.

1x2/1x4/1x8/1x16 Splitter can be installed as an option.

Efficient cable management.

Entrance cable OD:6-12mm

Distribution cable of 16 ports for 2-4mm drop cable.

Wall Mount and Pole mount Install





Standard Accessories

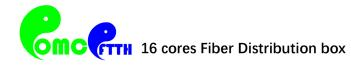
Installation nuts, Splice sleeves, Metal key

Configuration

| Materia | I Size | Max Capacity | | Numbers of Adapter | Weight | Color |
|---------|--------------------------|---------------------|---------------------------------------|-------------------------|--------|-------|
| PC+ABS | L*W*H(mm) 303x236x109 | Splice 16/32 Fibers | 1*8 /1*16 Cassette PLC splitter | 16 pcs SC/UPC or SC/APC | 1.2kgs | Black |

Standard Accessories: Installation nuts, Splice sleeves, Metal key, Wall mount accessories, 1 set

Optional Accessories: Pole mounted rings x 2pcs



Water-proof design with IP-66 Protection level Integrated with splice cassette and cable management rods. Manage fibers in a reasonable fiber radius condition.

Easy to maintain and extend the capacity

Fiber bend radius control more than 40mm.

Suitable for the fusion splice or mechanical splice.

1x2/1x4/1x8/1x16 Splitter Can be installed as an option.

Efficient cable management.

Entrance cable OD:6-12mm

Distribution cable of 16 ports for 2-4mm drop cable.

Wall Mount and Pole mount Install





Configuration

| Material | Size | Max Capacity | | Numbers of Adapter | Weight | Color |
|----------|--------------------------|---------------------|--------------------------------|-------------------------|--------|-------|
| PC+ABS | L*W*H(mm) 303x236x109 | Splice 12/24 Fibers | 1*8/1*16 mini type splitter | 16 pcs SC/UPC or SC/APC | 1.5kgs | Black |

Standard Accessories: Installation nuts, Splice sleeves, Metal key, Wall mount accessories, 1 set

Optional Accessories: Pole mounted rings x 2pcs

Fiber Distribution Box: FDB-16C-4

Water-proof design with IP-66 Protection level Integrated with splice cassette and cable management rods.

Manage fibers in a reasonable fiber radius condition. Easy to maintain and extend the capacity Fiber bend radius control more than 40mm. Suitable for the fusion splice or mechanical splice. 1x2/1x4/1x8/1x16 Splitter Can be installed as an op-

Efficient cable management. Entrance cable OD:6-12mm



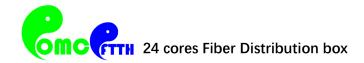
Configuration

tion.

| Material | Size | Max Capacity | | Numbers of Adapter | Weight | Color |
|----------|--------------------------|---------------------|---------------------------------------|-------------------------|--------|-------|
| PC+ABS | L*W*H(mm) 303x236x109 | Splice 12/24 Fibers | 1*8 /1*16 Cassette PLC splitter | 16 pcs SC/UPC or SC/APC | 1.5kgs | Black |

Standard Accessories: Installation nuts, Splice sleeves, Metal key, Wall mount accessories, 1 set

Optional Accessories: Pole mounted rings x 2pcs



Water-proof design with IP-65 Protection level Integrated with splice cassette and cable management rods. Manage fibers in a reasonable fiber radius condition. Easy to maintain and extend the capacity Fiber bend radius control more than 40mm. Suitable for the fusion splice or mechanical splice. 1x2/1x4/1x8/1x16 Splitter can be installed as an option. Efficient cable management. Entrance cable OD:7-10mm Distribution cable of 24 ports for 2-4mm drop cable. Wall Mount and Pole mount Install



Standard Accessories

Installation nuts, Splice sleeves, Metal key

Configuration

| Material | Size | Max Capacity | | Numbers of Adapter | Weight | Color |
|----------|-------------------------|---------------------|----------------------------------|-------------------------|--------|------------|
| PC+ABS | L*W*H(mm) 345x270x95 | Splice 24/48 Fibers | PLC Splitter 1pcs of 1x16(SC) | 16 pcs SC/UPC or SC/APC | 1.4kgs | Light Grey |

Fiber Distribution Box: FDB-24B-1

Water-proof design with IP-65 Protection level Integrated with splice cassette and cable management rods. Manage fibers in a reasonable fiber radius condition. Easy to maintain and extend the capacity Fiber bend radius control more than 40mm. Suitable for the fusion splice or mechanical splice. 1x2/1x4/1x8/1x16 Splitter Can be installed as an option. Efficient cable management. Entrance cable OD:7-13mm Distribution cable of 24 ports for 2-4mm drop cable. Wall Mount and Pole mount Install



Standard Accessories

Installation nuts, Splice sleeves, Metal key

| Material | Size | Max Capacity | | Numbers of Adapter | Weight | Color |
|----------|--------------------------|---------------------|----------------------------------|-------------------------|--------|------------|
| PC+ABS | L*W*H(mm) 320*240x100 | Splice 24/48 Fibers | PLC Splitter 1pcs of 1x16(SC) | 24 pcs SC/UPC or SC/APC | 1.5kgs | Light Grey |



Fiber Distribution Box: FDB-24B-2

Water-proof design with IP-65 Protection level Integrated with splice cassette and cable management rods. Manage fibers in a reasonable fiber radius condition. Easy to maintain and extend the capacity Fiber bend radius control more than 40mm. Suitable for the fusion splice or mechanical splice. 1x2/1x4/1x8/1x16 Splitter can be installed as an option. Efficient cable management. Entrance cable OD:7-10mm Distribution cable of 24 ports for 2-4mm drop cable. Wall Mount and Pole mount Install



Standard Accessories

Installation nuts, Splice sleeves, Metal key

Configuration

| Material | Size | Max Capacity | | Numbers of Adapter | Weight | Color |
|----------|--------------------------|---------------------|----------------------------------|-------------------------|--------|------------|
| PC+ABS | L*W*H(mm) 320*240x100 | Splice 24/48 Fibers | PLC Splitter 1pcs of 1x16(SC) | 24 pcs SC/UPC or SC/APC | 1.5kgs | Light Grey |

Fiber Distribution Box: FDB-24B-3

Water-proof design with IP-65 Protection level Integrated with splice cassette and cable management rods. Manage fibers in a reasonable fiber radius condition. Easy to maintain and extend the capacity Fiber bend radius control more than 40mm. Suitable for the fusion splice or mechanical splice. 1x2/1x4/1x8/1x16 Splitter Can be installed as an option. Efficient cable management. Entrance cable OD:7-10mm Distribution cable of 16 ports for 2-4mm drop cable. Wall Mount and Pole mount Install

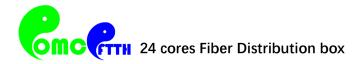




Standard Accessories

Installation nuts, Splice sleeves, metal key

| Material | Size | Max Capacity | | Numbers of Adapter | Weight | Color |
|----------|--------------------------|---------------------|----------------------------------|-------------------------|--------|-------|
| PC+ABS | L*W*H(mm) 320x240x100 | Splice 24/48 Fibers | PLC Splitter 1pcs of 1x16(SC) | 24 pcs SC/UPC or SC/APC | 1.3kgs | Grey |



Fiber Distribution Box: FDB-24C-1

Water-proof design with IP-66 Protection level

Integrated with splice cassette and cable management rods.

Manage fibers in a reasonable fiber radius condition.

Easy to maintain and extend the capacity

Fiber bend radius control more than 40mm.

Suitable for the fusion splice or mechanical splice.

1x2/1x4/1x8/1x16 Splitter can be installed as an option.

Efficient cable management.

Entrance cable OD:7-10mm

Distribution cable of 24 ports for 2-4mm drop cable.

Wall Mount and Pole mount Install



Installation nuts, Splice sleeves, Metal key

Configuration

| Material | Size | Max Capacity | | Numbers of Adapter | Weight | Color |
|----------|--------------------------|---------------------|----------------------------------|-------------------------|--------|-------|
| PC+ABS | L*W*H(mm) 320x250x110 | Splice 24/48 Fibers | PLC Splitter 1pcs of 1x16(SC) | 24 pcs SC/UPC or SC/APC | 1.2kgs | Black |

Fiber Distribution Box: FDB-24C-2

Water-proof design with IP-66 Protection level

Integrated with splice cassette and cable management rods.

Manage fibers in a reasonable fiber radius condition.

Easy to maintain and extend the capacity

Fiber bend radius control more than 40mm.

Suitable for the fusion splice or mechanical splice.

1x2/1x4/1x8/1x16 Splitter Can be installed as an option.

Efficient cable management.

Entrance cable OD:7-10mm

Distribution cable of 24 ports for 2-4mm drop cable.

Wall Mount and Pole mount Install

Standard Accessories

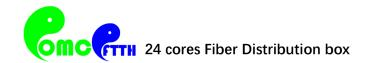
Installation nuts, Splice sleeves, Metal key

| Material | Size | Max Capacity | | Numbers of Adapter | Weight | Color |
|----------|--------------------------|---------------------|----------------------------------|-------------------------|--------|------------|
| PC+ABS | L*W*H(mm) 320x250x110 | Splice 24/48 Fibers | PLC Splitter 1pcs of 1x16(SC) | 24 pcs SC/UPC or SC/APC | 1.5kgs | Light Grey |









Fiber Distribution Box: FDB-24D-1

Water-proof design with IP-65 Protection level Integrated with splice cassette and cable management rods. Manage fibers in a reasonable fiber radius condition. Easy to maintain and extend the capacity Fiber bend radius control more than 40mm. Suitable for the fusion splice or mechanical splice. 1x2/1x4/1x8/1x16 Splitter can be installed as an option.

Efficient cable management.

Entrance cable OD:7-10mm

Distribution cable of 24 ports for 2-4mm drop cable.

Wall Mount and Pole mount Install



Installation nuts, Splice sleeves, Plastic key

Configuration

| Material | Size | Max Capacity | | Numbers of Adapter | Weight | Color |
|----------|----------------------------|---------------------|----------------------------------|-------------------------|--------|------------|
| PC+ABS | L*W*H(mm) 335x295.5x117 | Splice 24/48 Fibers | PLC Splitter 1pcs of 1x16(SC) | 24 pcs SC/UPC or SC/APC | 1.5kgs | Light Grey |

Fiber Distribution Box: FDB-24D-2

Water-proof design with IP-65 Protection level Integrated with splice cassette and cable management rods. Manage fibers in a reasonable fiber radius condition. Easy to maintain and extend the capacity Fiber bend radius control more than 40mm. Suitable for the fusion splice or mechanical splice. 1x2/1x4/1x8/1x16 Splitter Can be installed as an option. Efficient cable management.

Entrance cable OD:7-10mm

Distribution cable of 24 ports for 2-4mm drop cable.


Wall Mount and Pole mount Install

Standard Accessories

Installation nuts, Splice sleeves, Plastic key

| Material | Size | Max Capacity | | Numbers of Adapter | Weight | Color |
|----------|--------------------------|---------------------|----------------------------------|-------------------------|--------|------------|
| PC+ABS | L*W*H(mm) 303x236x109 | Splice 24/48 Fibers | PLC Splitter 1pcs of 1x16(SC) | 24 pcs SC/UPC or SC/APC | 1.5kgs | Light Grey |





Fiber Distribution Box: FDB-24D-3

Water-proof design with IP-65 Protection level Integrated with splice cassette and cable management rods. Manage fibers in a reasonable fiber radius condition. Easy to maintain and extend the capacity Fiber bend radius control more than 40mm. Suitable for the fusion splice or mechanical splice. 1x2/1x4/1x8/1x16 Splitter can be installed as an option. Efficient cable management. Entrance cable OD:7-10mm Distribution cable of 24 ports for 2-4mm drop cable. Wall Mount and Pole mount Install



Standard Accessories

Installation nuts, Splice sleeves, Plastic key

Configuration

| Material | Size | Max Capacity | | Numbers of Adapter | Weight | Color |
|----------|--------------------------|---------------------|----------------------------------|-------------------------|--------|------------|
| PC+ABS | L*W*H(mm) 303x236x109 | Splice 24/48 Fibers | PLC Splitter 1pcs of 1x16(SC) | 24 pcs SC/UPC or SC/APC | 1.2kgs | Light Grey |

Fiber Distribution Box: FDB-24E

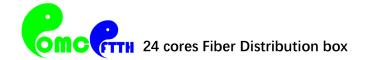
Water-proof design with IP-65 Protection level Integrated with splice cassette and cable management rods. Manage fibers in a reasonable fiber radius condition. Easy to maintain and extend the capacity Fiber bend radius control more than 40mm. Suitable for the fusion splice or mechanical splice. 1x2/1x4/1x8/1x16 Splitter Can be installed as an option. Efficient cable management. Entrance cable OD:7-10mm Distribution cable of 24 ports for 2-4mm drop cable. Wall Mount and Pole mount Install



Standard Accessories

Installation nuts, Splice sleeves, Plastic key

| Material | Size | Max Capacity | | Numbers of Adapter | Weight | Color |
|----------|--------------------------|---------------------|----------------------------------|-------------------------|--------|------------|
| PC+ABS | L*W*H(mm) 410x295x102 | Splice 24/48 Fibers | PLC Splitter 1pcs of 1x16(SC) | 24 pcs SC/UPC or SC/APC | 1.5kgs | Light Grey |



Water-proof design with IP-65 Protection level Integrated with splice cassette and cable management rods. Manage fibers in a reasonable fiber radius condition. Easy to maintain and extend the capacity Fiber bend radius control more than 40mm. Suitable for the fusion splice or mechanical splice. 1x2/1x4/1x8/1x16/1x32 Splitter can be installed as an option. Efficient cable management. Entrance cable OD:7-10mm Distribution cable of 36 ports for 2-4mm drop cable. Wall Mount and Pole mount Install



Installation nuts, Splice sleeves, Plastic key

| Material | Size | Max Capacity | | Numbers of Adapter | Weight | Color |
|----------|--------------------------|---------------------|----------------------------------|-------------------------|--------|------------|
| PC+ABS | L*W*H(mm) 421x314x104 | Splice 36/72 Fibers | PLC Splitter 1pcs of 1x32(SC) | 36 pcs SC/UPC or SC/APC | 1.4kgs | Light Grey |

